

Configurable

Electr. 2-way PI-CCV Belimo Energy Valve™ fail-safe, AC/DC 24 V, BACnet IP, BACnet MS/ TP, Modbus RTU, Modbus TCP, MP-Bus, DN 4"[100], Flange, ANSI Class 125, GPM 317







Technical data

Electrical data	Nominal voltage	AC/DC 24 V			
	Nominal voltage frequency	50/60 Hz			
	Nominal voltage range	AC 19.228.8 V / DC 21.628.8 V			
	Power consumption in operation	17 W			
	Transformer sizing	29 VA			
Data bus communication	Communicative control	BACnet IP			
		BACnet MS/TP			
		Modbus RTU			
		Modbus TCP			
		MP-Bus			
Functional data	Valve size [mm]	4" [100]			
	Operating range Y	210 V			
	Operating range Y note	420 mA w/ ZG-R01 (500 Ω, 1/4 W resistor)			
	Input impedance	100 kΩ (0.1 mA), 500 Ω			
	Operating modes optional	VDC variable			
	Position feedback U	210 V			
	Position feedback U variable	VDC variable			
	Running Time (Motor)	90 s			
	Running time fail-safe	<35 s			
	Sound power level Motor	52 dB(A)			
	Noise level, fail-safe	61 dB(A)			
	Control accuracy	±5%			
	Min. controllable flow	1% of V'nom			
	Fluid	chilled or hot water, up to 60% glycol max (open loop/steam not allowed)			
	Fluid Temp Range (water)	14250°F [-10120°C]			
	Close-off pressure ∆ps	175 psi			
	Differential Pressure Range	550 psi or 150 psi see flow reductions chart in tech doc			
	Flow characteristic	equal percentage or linear			
	Body Pressure Rating	ANSI Class 125, standard class B			
	GPM	317			
	Pipe connection	Flange			
		for use with ASME/ANSI class 125			
	Servicing	maintenance-free			
	Manual override	external push button			



Technical data sheet

Temperature measurement	Remote Temperature Sensor Length	Optional: 4.9 ft. [1.5m], 9.8 ft. [3m], 16.4 ft. [5m]			
		Standard: 32.8 ft. [10m]			
Flow measurement	Measuring accuracy flow	±2%*			
	Measurement Repeatability	±0.5% (Flow)			
	Sensor Technology	Ultrasonic with glycol and temperature compensation			
Safety data	Power source UL	Class 2 Supply			
	Degree of protection IEC/EN	IP54			
	Degree of protection NEMA/UL	NEMA 1			
	Enclosure	UL Enclosure Type 1			
	Agency Listing	cULus acc. to UL60730-1A/-2-14, CAN/CSA E60730-1:02			
		CE acc. to 2014/30/EU and 2014/35/EU			
	Quality Standard	ISO 9001			
	UL 2043 Compliant	Suitable for use in air plenums per Section 300.22(C) of the NEC and Section 602 of the IMC			
	Ambient humidity	Max. 95% RH, non-condensing			
	Ambient temperature	-22122°F [-3050°C]			
	Storage temperature	-40176°F [-4080°C]			
Materials	Valve body	Cast iron - GG 25			
	Flow measuring pipe	Ductile cast iron - GGG50			
	Stem	stainless steel			
	Stem seal	EPDM (lubricated)			
	Seat	PTFE			
	Characterized disc	stainless steel			
	O-ring	EPDM (lubricated)			
	Ball	stainless steel			

Safety notes



• WARNING: This product can expose you to lead which is known to the State of California to cause cancer and reproductive harm. For more information go to www.p65warnings.ca.gov

Product features

	Application	Water-side control of heating and cooling systems for AHUs and water coils.				
	Operation	The Energy Valve is an energy metering pressure independent control valve that measures, documents and optimises water coil performance.				
	Flow measurement	nt *All flow tolerances are at 68°F [20°C] & water.				
Accessories						
	Electrical accessories	Description	Туре			
		Replacement flow sensor for Belimo Energy Valve™, electromagnetic	EV FS-60			
		Replacement temperature sensors for Belimo Energy Valve™, 65150 1.5	EV-RT-15			
		m				



	Description	Туре
	Replacement temperature sensors for Belimo Energy Valve™, 65150 10 ft [3 m]	EV-RT-30
	Replacement temperature sensors for Belimo Energy Valve™, 65150 16 ft [5 m]	EV-RT-50
	Replacement temperature sensors for Belimo Energy Valve™, 65150 10 m	EV-RT-100
	Service tool, with ZIP-USB function, for programmable and communicative Belimo actuators, VAV controller and HVAC performance devices	ZTH US
Mechanical accessories	Description	Туре
	Weather shield for Belimo Energy Valve™, 100150, Ultrasonic models only	ZS-EPIV-EV-150U

Electrical installation

- 1 = black
- 2 = red
- 3 = white
- 5 = orange
- 6 = pink
- 7 = grey

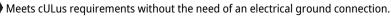
X INSTALLATION NOTES

(A) Actuators with appliance cables are numbered.

Actuators may be connected in parallel. Power consumption and input impedance must be observed.

Actuators may also be powered by DC 24 V.

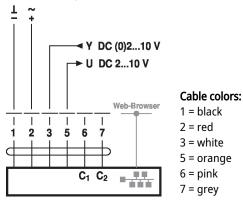
Actuators with plenum cable do not have numbers; use color codes instead.



Marning! Live electrical components!

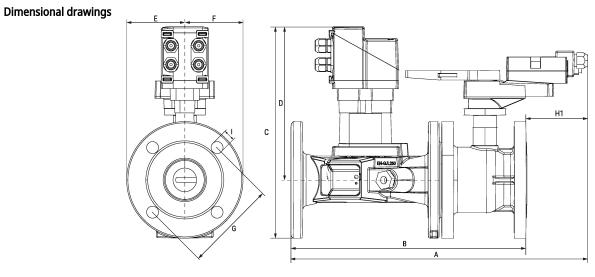
During installation, testing, servicing and troubleshooting of this product, it may be necessary to work with live electrical components. Have a qualified licensed electrician or other individual who has been properly trained in handling live electrical components perform these tasks. Failure to follow all electrical safety precautions when exposed to live electrical components could result in death or serious injury.

Conventional operation





Dimensions



Туре						Weight			
EV400SU-317+GKRX24-EV 110 lb [50 kg]					lb [50 kg]				
A	В	С	D	E	F	G	H1	I	Number of Bolt Holes
20.5" [521]	18.7" [474]	13.9" [354]	9.9" [251]	4.5" [114]	4.5" [114]	7.5" [191]	1.8" [46]	0.7" [19]	8